

GroPoint Profile

TECHNICAL INFORMATION

GroPoint Profile provides cost-effective measurement of volumetric water content over multiple depths using a single probe, eliminating the cumbersome excavation required for multiple sensors placed at different depths. Designed for vertical installation, the sensor takes measurements over multiple soil layers, with each measurement zone providing the average volumetric soil moisture content over a 15 cm range (approximately 6").



Wiring Legend

SDI-12



Red: DC input voltage

o White: SDI-12 I/O

Green: Ground/Common Black: no connection

RS-485



Red: DC input voltage

Black: RS-485 I/O A
 White: RS-485 I/O B

Green: Ground/Common



Rugged Connector

Environmental sealing:

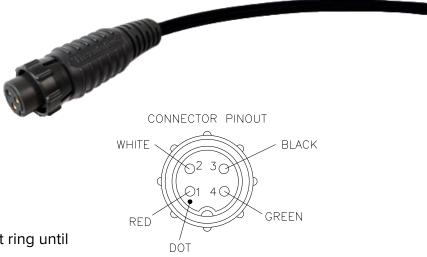
- Integral O-Ring gasket
- IP68 seal rating

Materials:

- Connector shell: thermoplastic
- Shell interior: Elastomeric
- Contacts: Copper alloy
- Contact plating: Gold over nickel



Align connector, push on, rotate bayonet ring until tight.

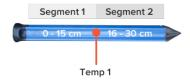


Probe Geometry

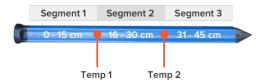
GroPoint Profile probes contain a series of moisture sensor segments, each 15 cm in length.

Temperature sensors are placed every 1 to 2 segments, depending on the probe model.

2-segment probe:

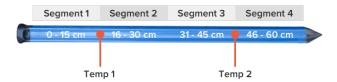


3-segment probe:

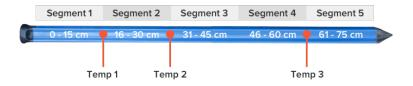





4-segment probe:



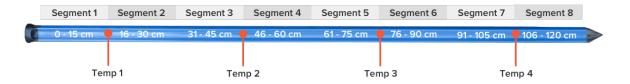
5-segment probe:



6-segment probe:



8-segment probe:



gropoint.com

GroPoint $^{\text{\tiny{M}}}$ is a division of RioT Technology Corp.

1833 GRO-POIN (N. America) or 250 412 6642



SDI-12 Command Set

The GroPoint Profile conforms to/implements all aspects of the SDI-12 V1.3 protocol specification. (a = sensor address).

Command	Meaning	Response
a!	Acknowledge	Device address (default address is '0')
aI!	Send identification	Identification string
aAb!	Change address	Change device address to 'b'
?!	Address query	Device address
aM!	Start moisture measurement	Measurement time and count (e.g. "a0026")
aM1!	Start temperature measurement	Measurement time and count (e.g. "a0023")
aC!	Start concurrent measurement	Measurement time and count (e.g. "a00206")
aD0!	Send data	Measurement results
aD1!	Send data	Additional data (if necessary)

All other commands received by the sensor will be acknowledged with the device address only.

Sensor Start-up Time / Measurement Time

The time from application of power to the SDI-12 power bus until the sensor is ready to receive a command is approximately 75ms. The reported measurement time in response to the aM! measure command (where a is sensor address) is 3 seconds, measured from the end of aM! command response (a003n<CR><LF>) where n is the number of segments. Temperature measurements (M1!) always report 2 seconds for measurement time. Actual measurement times are less, and a service request is issued as soon as the measurement is completed. Current is at active level (15-20 mA) only during measurement time, otherwise current is less than 0.5 mA.



Measurement Sequence and Output Format

Below is an example measurement sequence for a 6 segment probe.

- SDI-12 logger- issued commands are in **bold**, followed by the sensor response.
- SDI-12 sensor address = 0.
- M! is use to measure the soil moisture content
- M1! Is used to measure the soil temperatures.
- All data values are delimited by either the + or symbol.

```
OM!00036
0
ODO!0+12.6+17.6+22.8+19.5+13.4+16.7
OM1!00023
0
ODO!0+18.6+16.2+15.8
```

Output the measurement data with the D0! command. For OM!, the volumetric moisture contents are returned, segment 1 through segment 6 in response to the D0! command. For OM!, the soil temperature readings (in degrees Celsius) are returned.